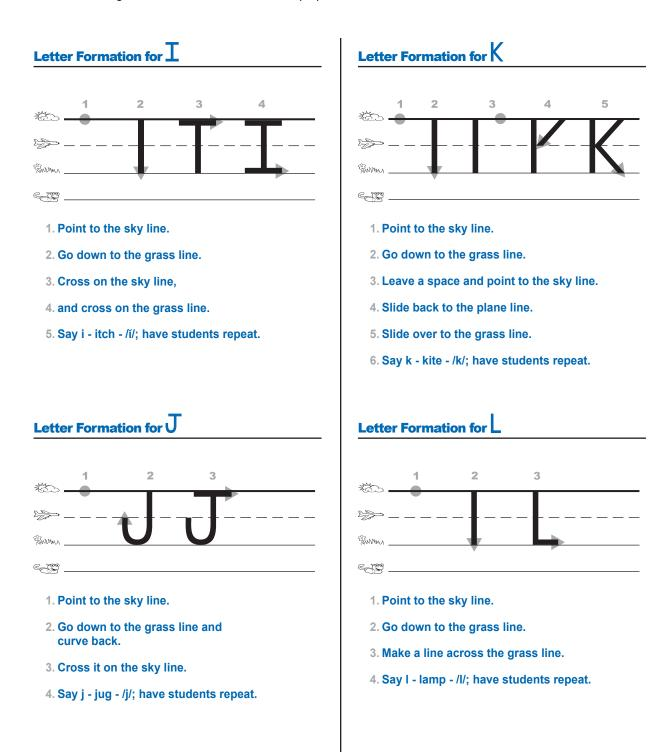
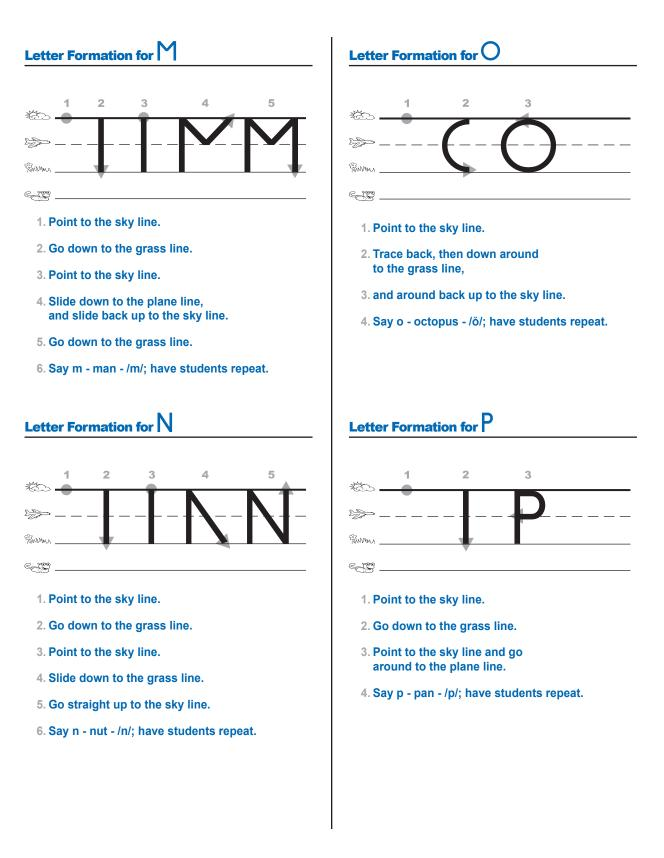


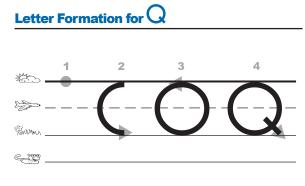
COPYRIGHT ©2002 WILSON LANGUAGE TRAINING CORPORATION ALL RIGHTS RESERVED.



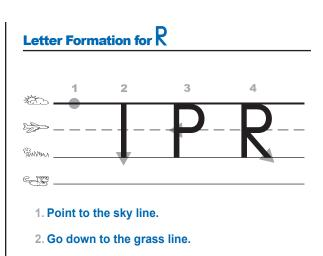
COPYRIGHT ©2002 WILSON LANGUAGE TRAINING CORPORATION ALL RIGHTS RESERVED.



COPYRIGHT ©2002 WILSON LANGUAGE TRAINING CORPORATION ALL RIGHTS RESERVED.




- 1. Point to the sky line.
- 2. Trace back, then down around to the grass line,
- 3. and around back up to the sky line.
- 4. Make a tail.
- 5. Say qu queen /kw/; have students repeat.

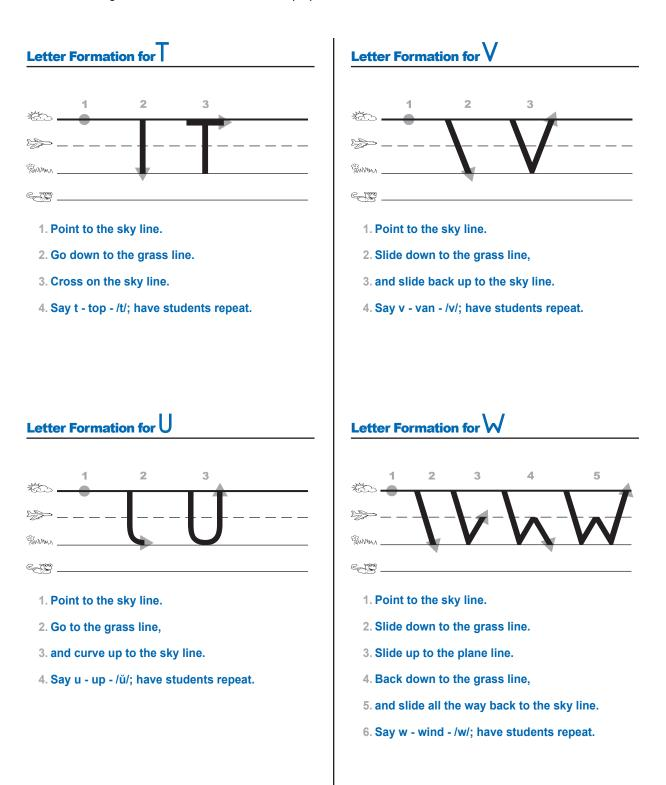



- 3. Point to the sky line and go around to the plane line,
- 4. and slide down to the grass line.
- 5. Say r rat /r/; have students repeat.

Letter Formation for

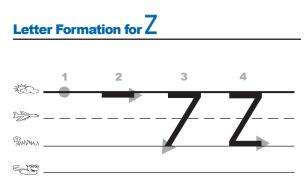


- 1. Point to the sky line.
- 2. Trace back and curve in to the plane line,
- 3. and curve back to the grass line.
- 4. Say s snake /s/; have students repeat.



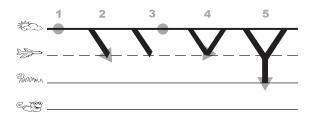


- 1. Point to the sky line.
- 2. Slide down to the grass line.
- 3. Leave a space and point to the sky line.
- 4. Slide back down to the grass line.
- 5. Say x fox /ks/; have students repeat.



- 1. Point to the sky line.
- 2. Make a line.
- 3. Slide back to the grass line.
- 4. Make a line.
- 5. Say z zebra /z/; have students repeat.

Letter Formation for Y



- 1. Point to the sky line.
- 2. Slide down to the plane line.
- 3. Leave a space and point to the sky line,
- 4. and then slide back to the plane line.
- 5. Go straight down to the grass line.
- 6. Say y yellow /y/; have students repeat.